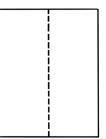


PAPER AIRPLANE

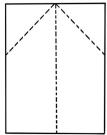
After cutting out along the outer dotted lines....

Turn paper upside down so words are upside down and blank space is at the top.

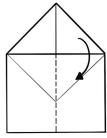
Flip over on the long side so that the words are face down (and still upside down with blank space at the top)



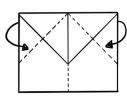
Then crease the paper in half lengthwise.



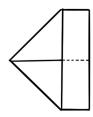
Fold down top corners to meet the middle crease



Fold the top triangle down.



Fold down top corners to meet the middle crease



Rotate and flip the paper over.



Fold in half along the middle crease.



Fold top flaps down so the angled edge meets the bottom edge.



Lift the top wings up slightly and you are ready to fly.

